



## Remote monitoring

#### Phil Pemberton

Director of Asset Strategy, Riverside Group

21 October 2021 echelon Conference, Stamford Bridge




#### **About Riverside**

- 60,000 properties and growing
- Mixed tenure social housing, care and support, home ownership
- Resourced business plan
- Struggling on satisfactionperception score (low to mid 70s)
- Quality of homes are key for customers
- 17,000 SAP D-G (£75m required)
- Disrepair cases growing.




### **Technology**

- Customer expectations
- Low touch no touch
- IoT
- Al
- Discovery phase
- Efficiency savings BP critical
- Operative on Way
- Sightcall
- Drone Surveys DIN lab



## Approach to remote monitoring

- Targeted approach to roll out
- Gain more understanding of our homes
- Increase understanding about our customers
- Improving the relationship/trust with our customers
- Our priorities safety, comfort, quality
- Supporting our customers
- Improving our properties.



#### Switchee pilot

- Started in April 2020
- Expensive-or not?
- Various other products evaluation or pilot?
- Increased media coverage relationship with customer
- Trust.

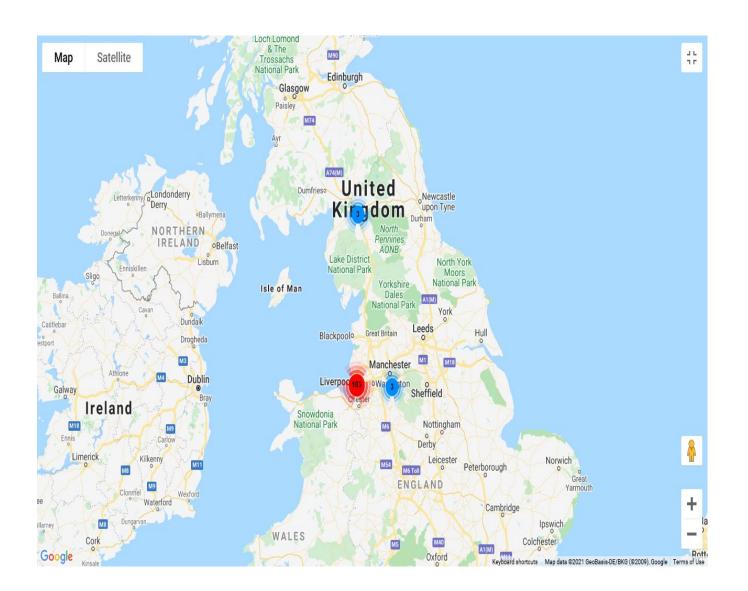


#### **Installation**









#### switchee **Your New Smart Thermostat** Switchee is being installed in your property to help you reduce your energy bills and to help protect your home against damp and mould. Switchee should take Switchee will be installed by Switchee can save up to 90 minutes to engineers, on behalf of your you up to 15% on landlord and at no cost to your energy bills.

I very rarely have to do anything at all. In winter I needed to change it so I adjusted the thermostat manually. I found it easy. It's very responsive.

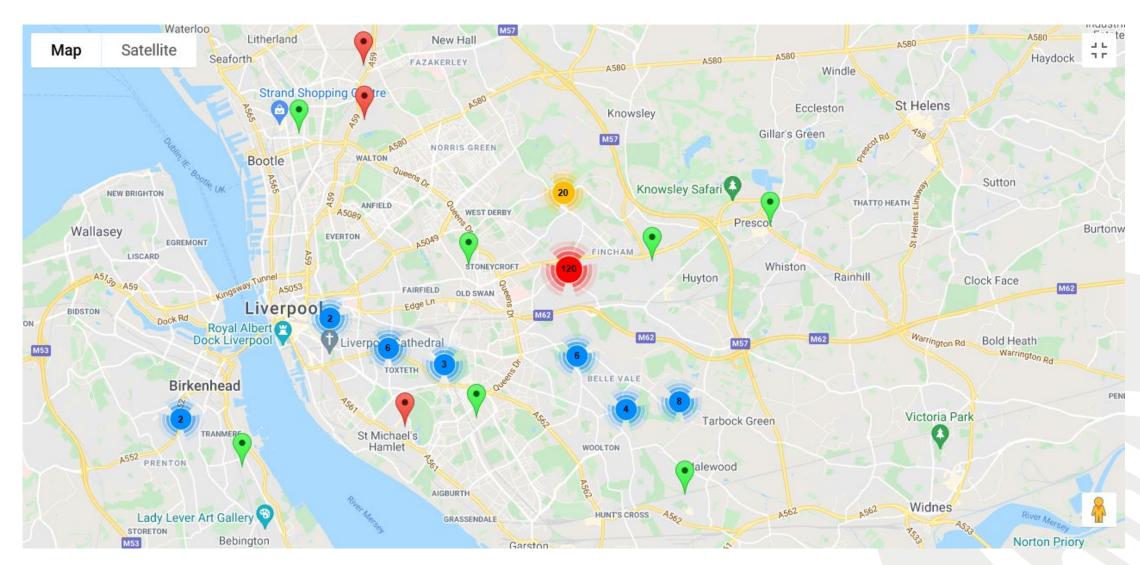
Mr Robinson Resident

## Hot spots









# Ability to highlight risk (mould, fuel poverty, poor insulation)







| L <sup>9</sup> Highest Mould Risk Source Data               |         | 6    |
|---|---------|------|
| Property  | Value   | Risk |
| (Switchee 3) Estuary Commerce Park, Estuary Blvd, Liverpool | 100.00% | High |
| 17, Max Road, Knotty Ash, Liverpool                         | 95.00%  | High |
| 11 Fulmar Close   | 94.00%  | High |
| 53 Feltwood Road  | 85.00%  | High |
| 192 Kingsheath Avenue, Liverpool                            | 82.00%  | High |
| 77 Well Lane, Liverpool                                     | 80.00%  | High |
| (Switchee 1) Estuary Commerce Park, Estuary Blvd, Liverpool | 74.00%  | High |
| 491 Borough Road  | 72.00%  | High |
| 284 Finch Lane  | 71.00%  | High |
| 40 Minto Close  | 70.00%  | High |
| 40 Longreach Road   | 70.00%  | High |
| 50 Finch Dene   | 70.00%  | High |
| (Switchee 2) Estuary Commerce Park, Estuary Blvd, Liverpool | 68.00%  | High |

High risk of mould

## Using data - high risk of mould









Average 20 Degrees (22 Degrees when occupied)

67% Relative Humidity (70 degrees when occupied)

72% risk of Mould

Note: Little Activity – probably inactive elderly individual

## **Early outcomes**







- Huge level of information data rich
- Remote boiler checks September before big switch on
- Overlay SAP rating, residents, age groups, repairs activity, income
- Affordable warmth officers
- Data analyst overseeing
- Sustainability/disposal

- Who owns?
- Is it an asset function?
- Collaboration- way forward?
- Fuel poverty?
- % of properties increased risk of mould?

## Next steps

- Proactive programme (damp and mould)
- Customer evaluation
- Collaboration across the group
- Review success-VFM
- Potential expansion into hotspots



## Questions?

